

Z-Series TEMPERATURE

BETA products are manufactured in The Netherlands

Enclosures:

Cast Aluminum: Oven baked powder coating hammertone grey

Also available in SS 316

Wheaterproof IP 66 -EN 60529

(ATEX: Ex de IIC T6

Repeatablity: typical 0.2% of Full Scale

> Standard unit: **Degrees Celsius**

Optional: Fahrenheit

Standard process connetion: 1/2" NPT M

Standard Buld Diameter: 10 mm

For wetted parts: more possibilities available, see full catalogue

BETA SWITCHES ARE. **BUILD TO LAST!**

Do you want to know more:


Please contact your local dealer and ask for the General Bulletin. Or contact us directly!



www.beta-b.nl







Ranges for Temperature swiches

RANGE CODE	ADJUSTABI RANGE	LE	MAX. DEADBAN	1D ³)	MAX. TEMPERAT	JRE	PROOF TEMPERAT	URE		AX. PRESSURE
T 528 H	-40 / +40	°C			+125	°C	+200	°C		
T 548 H	0 / +95	°C	3	°C	+200	°C	+250	°C	175	hor
T 568 H ¹⁾	+60 / +180	°C			+300	°C	+350	°C	1/5	bar
T 588 H ²⁾	+160 / +300	°C	3.5	°C	+400	°C	+450	°C		

- 1) In case process temperature > 140 °C, Direct mount sensing bulb is not recommended.
- 2) Not in combination with Direct mount sensing bulb.

For extended selection and/ or specified technical information, please ask for the "BETA User Friendly" Catalogue.

BETA B.V. does not accept any liability or claim whatsoever for potential errors, incorrect interpretation or possible lack of information in this document. It is clearly and only intented as course and general information of our products

Z-Series

TEMPERTURE

Making the modelcode: Follow steps 1 to 5

Selection of enclosure type.

Conduit	Material	Enclosure code
Pg13.5	Aluminium	Z1
M20x1.5	Aluminium	Z 2
3/4" NPT F	Aluminium	Z 3
1/2" NPT F	Aluminium	Z4
M20x1.5	SS 316	Z 8
3/4" NPT F	SS 316	Z 9

- Selection of range code, see front page
- Selection of process connection.

Process Connection	Code	Type of temperature sensing bulb				
1/2" NPT (M)	D00	Direct mount	128 mm length			
	D02	Direct mount	225 mm length			
	C02	Capillary mount	2 m. cappilary length			
	C05	Capillary mount	5 m. cappilary length			
	C10	Capillary mount	10 m. cappilary length			
	СХХ	Capillary mount	Special cappilary length			

Note: All SS 316 stainless steel sensor, capillary (SS 304 armored) and compression fitting.

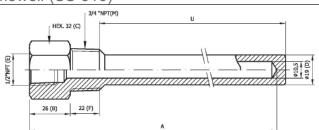
- 1) Not in combination with range T588H (+160/+300 °C), not recommended with T568H in case of process temperature >140 °C.
- 2) Length of capillary should be specified. consult your BETA Switch Representative. (Max 15 m.)

Selection of wetted parts

All temperature switches have "S0" welded diaphragm.

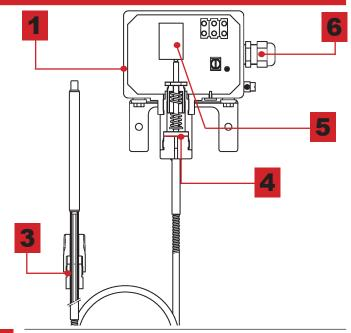
Accessoires:

Thermowell (SS 316)



Standard BETA Thermowell

CODE	INSERTION LENGTH U (MM)	INSERTION ELEMENT LENGHT A (MM)	FIT TO BETA TEMP. SENSING BULB
TW 11	115	155	D00, C02, C03
TW 15	155	195	C02, C03, C05
TW 19	190	228	D02, C02, C03, C05



Selection of microswitches

Rat	ting	Use:	Switch Code:	
VAC.	VDC.	use:		
250/ 5A	250/ 0.25A		R1	
250/ 5A	250/ 0.25A	For z-series only	R2	

1) For D.P.D.T action, second code figure schould be specifeid as "2" For example: R1 = S.P.D.T./ R2 = D.P.D.T

Selection of options

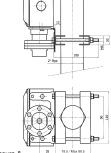
Description	Option code
Cable gland	С
Vacuum Protection Plate	М
Stainless steel tag key ringed to enclosure (Tag has 2 lines - 16 charaters per line)	s
Epoxy coating of enclosure and sensorbody (external)	Y

Accessoires:

2" Pipe mount bracket set available.

Contents:

2 x bolts M6 x 100 mm + washer + nut Size +/- 1,5 mm / Material SS 304



This pipe mount bracket is solely intended for use in combination with BETA Pressure &

Foundation vibrations, as well as process vibrations, can disturb the proper functioning of the mounted instrument, the use of this bracket does not prevent or diminishes such occurrence.

- BETA Thermowells to be ordered as separate item.
 Do not include Thermowell code into the switch code.
 Special Thermowell possible. Consult your BETA Switch Representive.